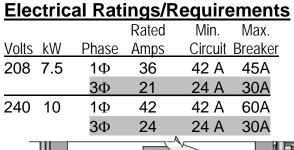
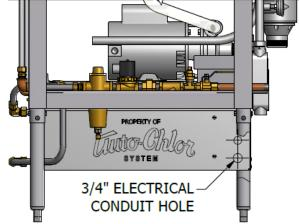




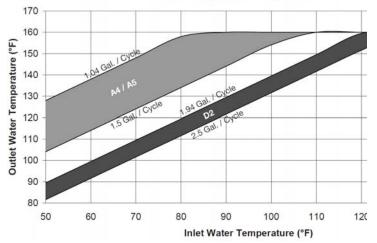
The Auto-Chlor System integrated booster heater is designed to compensate for locations with inadequate hot water supply. The heater is custom designed and built to easily mount on Auto-Chlor System door type single and double rack machines.

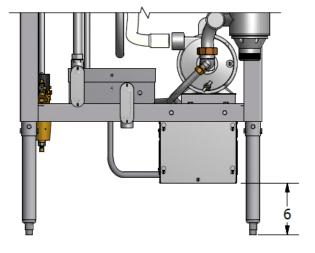
- Mounts easily to machine frame and fits completely within the machines existing footprint with no additional floor space required
- Fits neatly underneath the machine while allowing 6" of access to clean floors.
- Durable stainless steel tank and Incoloy heating element ensure years of reliable and trouble free service
- Separate power supply to generate heat and machine integrated controls allows operator to control heater with dishwasher power switch to save energy
- Fixed thermostat designed to deliver the optimum water temper for low-temp ware washing
- Non-pressurized tank eliminates temperature and pressure pop-off valve requirement
- Easily converted between single and three phase configurations











Water Temperature Rise (7.5 kw)